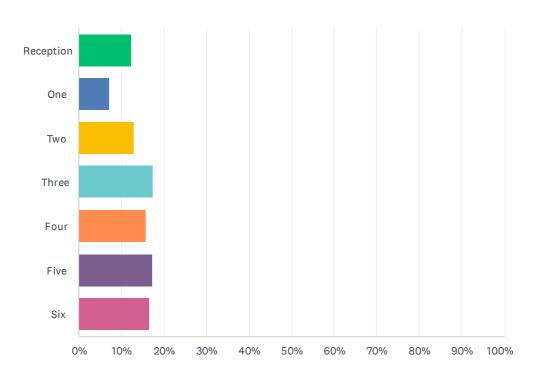
Q1 I am in Year...

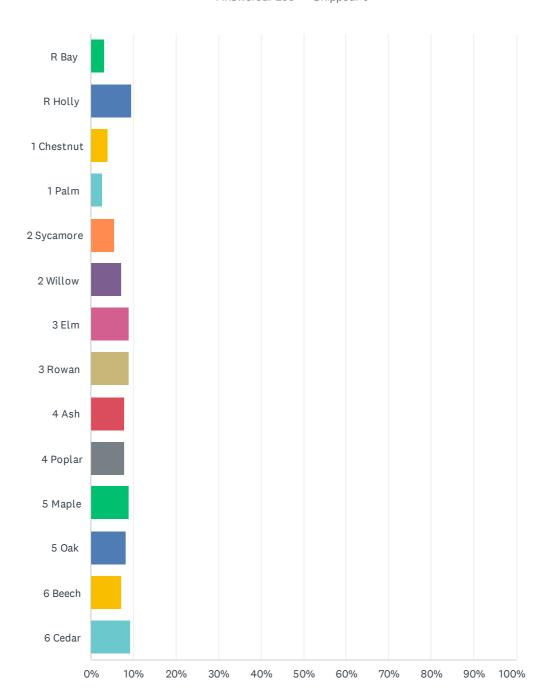
Answered: 290 Skipped: 0



ANSWER CHOICES	RESPONSES	
Reception	12.41%	36
One	7.24%	21
Two	13.10%	38
Three	17.59%	51
Four	15.86%	46
Five	17.24%	50
Six	16.55%	48
TOTAL		290

Q2 I am in class:

Answered: 290 Skipped: 0



Parkdale Children's Survey Summer 2023

ANSWER CHOICES	RESPONSES	
R Bay	3.10%	9
R Holly	9.66%	28
1 Chestnut	4.14%	12
1 Palm	2.76%	8
2 Sycamore	5.52%	16
2 Willow	7.24%	21
3 Elm	8.97%	26
3 Rowan	8.97%	26
4 Ash	7.93%	23
4 Poplar	7.93%	23
5 Maple	8.97%	26
5 Oak	8.28%	24
6 Beech	7.24%	21
6 Cedar	9.31%	27
TOTAL		290

Q3 Your name - (optional)

Answered: 271 Skipped: 19

Q4 I enjoy school

Answered: 278 Skipped: 12





	STRONGLY DISAGREE		DISGREE	NEUTRAL OPINION	AGREE	STRONGLY AGREE	TOTAL	WEIGHTED AVERAGE	
☆		0.72% 2	0.72% 2	10.07% 28	34.17% 95	54.32% 151	278	4.41	

Q5 Out of ten, how friendly are the adults in school?

Answered: 285 Skipped: 5





	NOT AT ALL	(NO LABEL)	(NO LABEL)	(NO LABEL)	QUITE FRIENDLY	(NO LABEL)	(NO LABEL)	(NO LABEL)	(NO LABEL)	SUPER FRIENDLY!	TOTAL
☆	0.00%	0.00%	0.00%	0.35% 1	3.86% 11	2.81% 8	4.91% 14	9.12% 26	14.04% 40	64.91% 185	285

Q6 I feel safe in school

Answered: 280 Skipped: 10





	STRONGLY DISAGREE		DISAGREE	NEUTRAL OPINION	AGREE	STRONGLY AGREE	TOTAL	WEIGHTED AVERAGE
☆		0.00%	0.36% 1	3.57% 10	22.50% 63	73.57% 206	280	4.69

Q7 I think I have been bullied this year.

Answered: 281 Skipped: 9

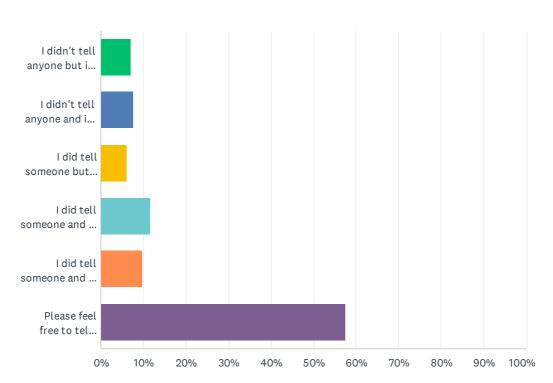




	STRONGLY AGREE	AGREE	NEUTRAL OPINION	DISAGREE	STRONGLY DISAGREE	TOTAL	WEIGHTED AVERAGE
☆	3.20% 9	4.63% 13	4.63% 13	11.03% 31	76.51% 215	281	4.53

Q8 If you reported bullying, was it stopped?





ANSWER CHOICES	RESPONSES	
I didn't tell anyone but it stopped	6.94%	10
I didn't tell anyone and it didn't stop	7.64%	11
I did tell someone but nothing happened	6.25%	9
I did tell someone and it got better	11.81%	17
I did tell someone and it stopped completely	9.72%	14
Please feel free to tell us more:	57.64%	83
TOTAL		144

Q9 If you tell an adult in school about a problem, do they try to help you?

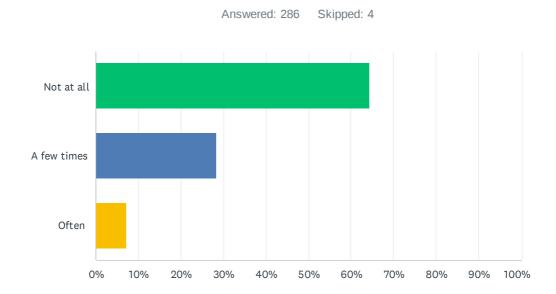
Answered: 279 Skipped: 11





	NOT AT ALL	YES AND NO	YES, THEY DO.	N/A	TOTAL	WEIGHTED AVERAGE	
☆	0.72% 2	13.62% 38	79.57% 222	6.09% 17	279		2.84

Q10 Have you had help or advice from either Mrs Walker or Mrs Taylor this year?



ANSWER CHOICES	RESPONSES	
Not at all	64.34% 184	4
A few times	28.32% 83	1
Often	7.34%	1
TOTAL	286	6

Q11 Behaviour in the school is good

Answered: 286 Skipped: 4





	STRONGLY DISAGREE		DISAGREE	NEUTRAL OPINION	AGREE	STRONGLY AGREE	TOTAL	WEIGHTED AVERAGE
☆		1.75% 5	0.00%	7.34% 21	44.06% 126	46.85% 134	286	4.34

Q12 Out of ten, how kind do you think children in Parkdale are?

Answered: 283 Skipped: 7





	VERY KIND	(NO LABEL)	(NO LABEL)	(NO LABEL)	QUITE KIND	•	(NO LABEL)	(NO LABEL)	(NO LABEL)	SUPER KIND!	TOTAL	WEI
☆	3.18% 9	0.35% 1	0.71% 2	0.35% 1		0.71% 2	7.77% 22		13.07% 37	53.00% 150	283	

Q13 Do you get the chance to be creative at Parkdale?

Answered: 283 Skipped: 7





	WE NEVER GET CHANCE TO BE CREATIVE	(NO LABEL)	(NO LABEL)	(NO LABEL)	WE ARE CREATIVE QUITE OFTEN	(NO LABEL)	(NO LABEL)	(NO LABEL)	(NO LABEL)	WE GET LOADS OF CHANCES TO BE CREATIVE!	TC
☆	0.00%	0.00%	0.00%	0.71% 2	7.07% 20	2.47% 7	2.83% 8	7.42% 21	12.01% 34	67.49% 191	

Q14 How well do we do at treating people fairly and equally?

Answered: 286 Skipped: 4





	NOT AT ALL WELL	(NO LABEL)	(NO LABEL)	(NO LABEL)	MIXED - OK	(NO LABEL)	(NO LABEL)	(NO LABEL)	(NO LABEL)	AMAZING - EVERYONE IS TREATED FAIRLY AND EQUALLY	TOTAL
☆	0.70% 2	0.70% 2	0.00%	0.00%	6.64% 19	0.70% 2	2.10% 6	6.99% 20	11.54% 33	70.63% 202	286

Q15 Have you enjoyed your topics and learning this year

Answered: 285 Skipped: 5





	NOT AT ALL	MIXED - SOME OF IT	ALL OF IT	N/A	TOTAL	WEIGHTED AVERAGE	
☆	0.35% 1	30.88% 88	66.32% 189	2.46% 7	285		2.68

Q16 Wellbeing time is a good thing

Answered: 280 Skipped: 10





	STRONGLY DISAGREE		DISAGREE	NEUTRAL OPINION	AGREE	STRONGLY AGREE	TOTAL	WEIGHTED AVERAGE
☆		1.43% 4	0.36% 1	4.64% 13	28.21% 79	65.36% 183	280	4.56

Q17 Enrichment Fridays - TED and 50 Things - are a good thing

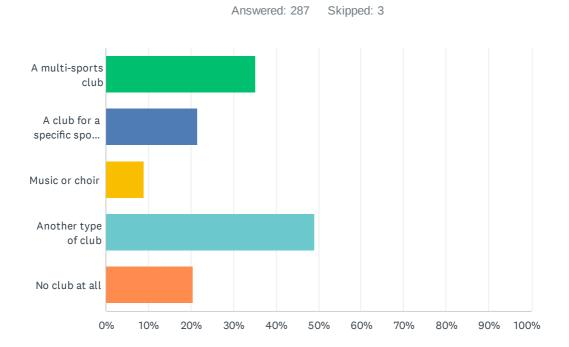
Answered: 281 Skipped: 9





	STRONGLY DISAGREE		DISAGREE	NEUTRAL OPINION	AGREE	STRONGLY AGREE	TOTAL	WEIGHTED AVERAGE
☆		0.71%	0.00%	6.41% 18	28.83% 81	64.06% 180	281	4.56

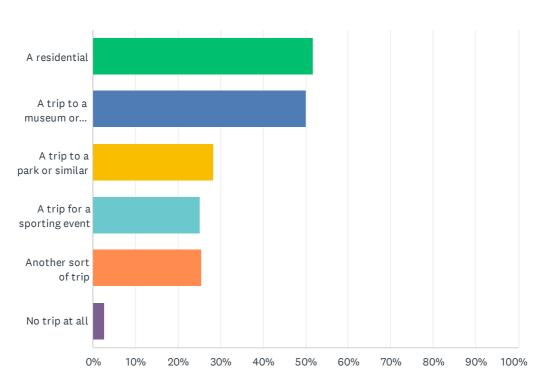
Q18 Have you been to an after school club this year?



ANSWER CHOICES	RESPONSES	
A multi-sports club	35.19%	101
A club for a specific sport - eg football or cricket training	21.60%	62
Music or choir	9.06%	26
Another type of club	49.13%	141
No club at all	20.56%	59
Total Respondents: 287		

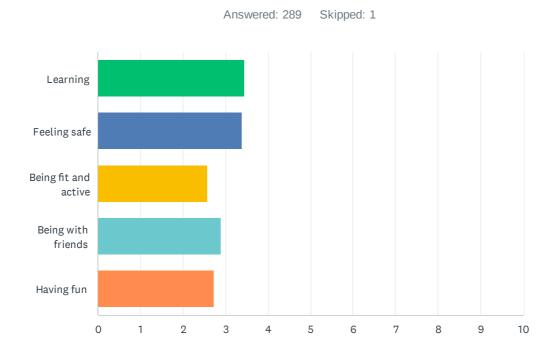
Q19 Have you been out on a trip or visit this year?





ANSWER CHOICES	RESPONSES	
A residential	51.72%	150
A trip to a museum or special place	50.00%	145
A trip to a park or similar	28.28%	82
A trip for a sporting event	25.17%	73
Another sort of trip	25.52%	74
No trip at all	2.76%	8
Total Respondents: 290		

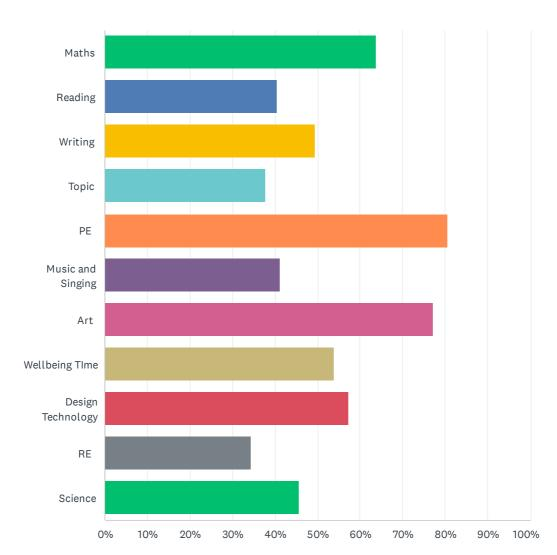
Q20 What is most important to you about school.



	1	2	3	4	5	N/A	TOTAL	SCORE
Learning	31.52% 87	25.72% 71	13.04% 36	13.41% 37	14.86% 41	1.45% 4	276	3.46
Feeling safe	31.27% 81	20.85% 54	16.22% 42	17.76% 46	13.13% 34	0.77%	259	3.40
Being fit and active	9.92% 26	13.74% 36	27.10% 71	22.52% 59	25.57% 67	1.15%	262	2.59
Being with friends	14.71% 40	25.74% 70	15.07% 41	22.06% 60	20.96% 57	1.47%	272	2.91
Having fun	15.02% 41	11.72% 32	26.01% 71	21.25% 58	24.18% 66	1.83%	273	2.72

Q21 Which subjects do you like? You can choose as many or as few as you want!

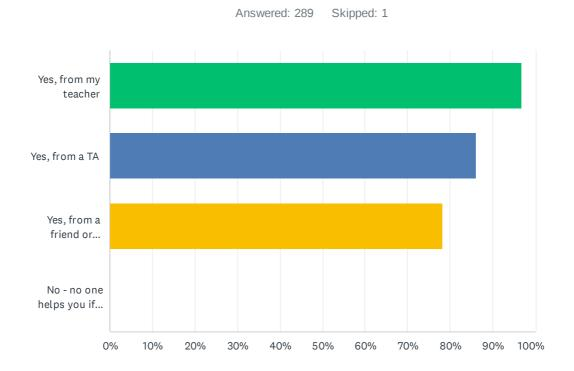




Parkdale Children's Survey Summer 2023

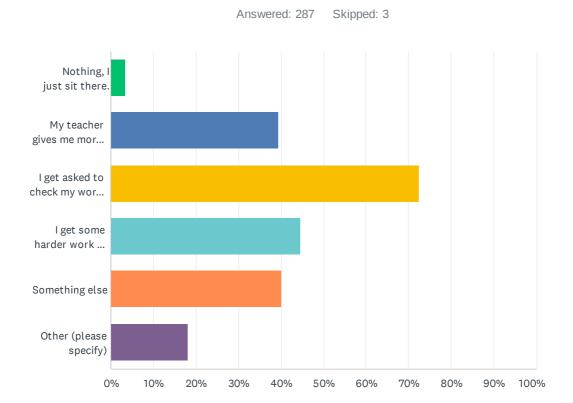
ANSWER CHOICES	RESPONSES	
Maths	63.67%	184
Reading	40.48%	117
Writing	49.48%	143
Торіс	37.72%	109
PE	80.62%	233
Music and Singing	41.18%	119
Art	77.16%	223
Wellbeing TIme	53.98%	156
Design Technology	57.44%	166
RE	34.26%	99
Science	45.67%	132
Total Respondents: 289		

Q22 If you are stuck with your learning, can you get help? You can choose more than one.



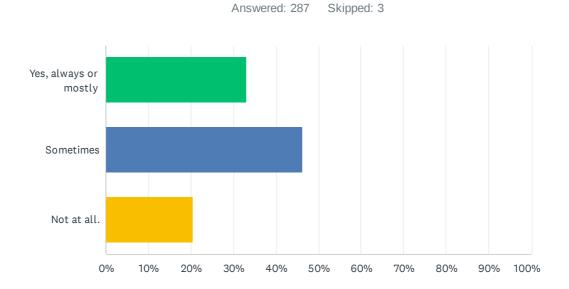
ANSWER CHOICES	RESPONSES	
Yes, from my teacher	96.89%	280
Yes, from a TA	86.16%	249
Yes, from a friend or neighbour in class	78.20%	226
No - no one helps you if you are stuck	0.00%	0
Total Respondents: 289		

Q23 If you have finished your work, what usually happens? You can choose more than one.



ANSWER CHOICES	RESPONSES	
Nothing, I just sit there.	3.48%	10
My teacher gives me more work to do	39.37%	113
I get asked to check my work and improve it	72.47%	208
I get some harder work to challenge me	44.60%	128
Something else	40.07%	115
Other (please specify)	18.12%	52
Total Respondents: 287		

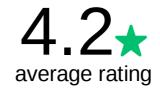
Q24 Have you been arriving at school earlier to do some catching up and boosting?



ANSWER CHOICES	RESPONSES	
Yes, always or mostly	33.10%	95
Sometimes	46.34%	133
Not at all.	20.56%	59
TOTAL		287

Q25 I think I get about the right type and amount of homework

Answered: 264 Skipped: 26

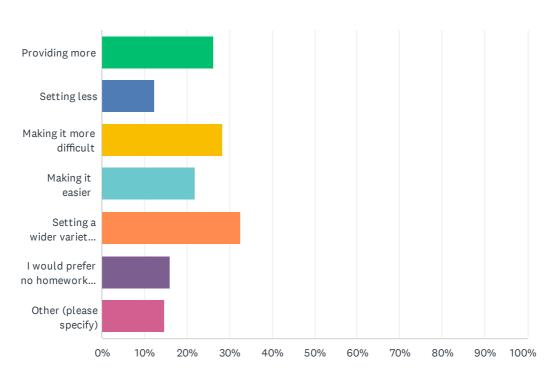




	STRONGLY DISAGREE		DISAGREE	NEUTRAL OPINION	AGREE	STRONGLY AGREE	TOTAL	WEIGHTED AVERAGE
☆		3.03% 8	3.41% 9	12.50% 33	30.30% 80	50.76% 134	264	4.22

Q26 Homework could be improved by:





ANSWER CHOICES	RESPONSES	
Providing more	26.29%	66
Setting less	12.35%	31
Making it more difficult	28.29%	71
Making it easier	21.91%	55
Setting a wider variety of tasks	32.67%	82
I would prefer no homework whatsoever	15.94%	40
Other (please specify)	14.74%	37
Total Respondents: 251		

Q27 Do you think the ipads help your learning?

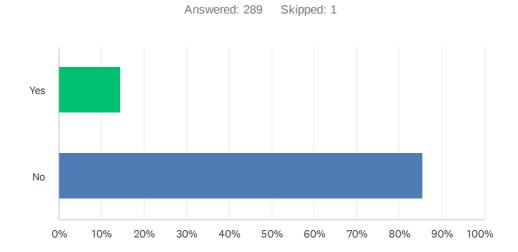
Answered: 283 Skipped: 7





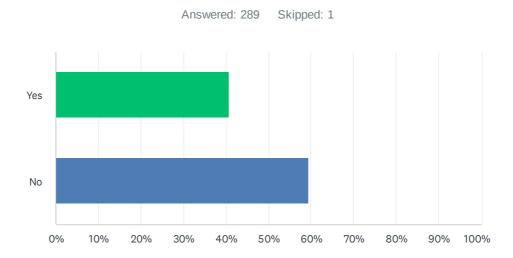
	NOT AT ALL	A BIT	LOTS	(NO LABEL)	(NO LABEL)	TOTAL	WEIGHTED AVERAGE
☆	0.00%	11.31% 32	48.41% 137	3.89% 11	36.40% 103	283	3.65

Q28 Have you had a proper detention with SLT this year? Be honest!



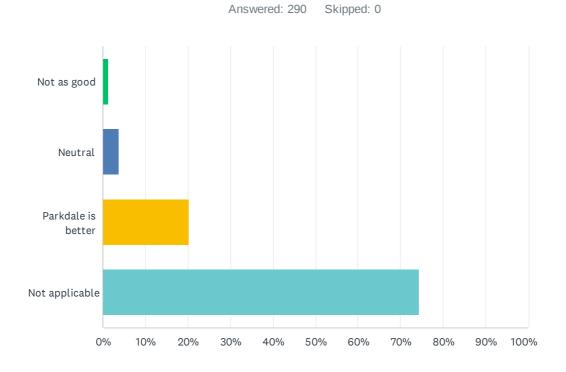
ANSWER CHOICES	RESPONSES	
Yes	14.53%	42
No	85.47%	247
TOTAL		289

Q29 Have you had to have time out - again, be honest!



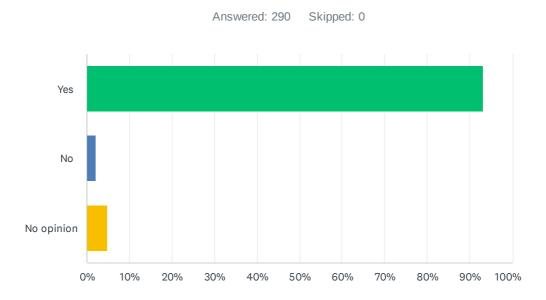
ANSWER CHOICES	RESPONSES	
Yes	40.83%	118
No	59.52%	172
Total Respondents: 289		

Q30 Have you been to another primary school? If so, how does Parkdale compare?



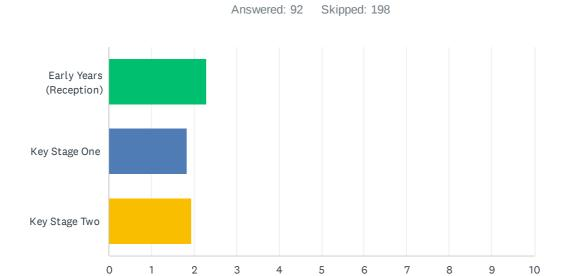
ANSWER CHOICES	RESPONSES	
Not as good	1.38%	4
Neutral	3.79%	11
Parkdale is better	20.34%	59
Not applicable	74.48%	216
TOTAL		290

Q31 Would you recommend Parkdale to another child?



ANSWER CHOICES	RESPONSES
Yes	93.10% 270
No	2.07% 6
No opinion	4.83% 14
TOTAL	290

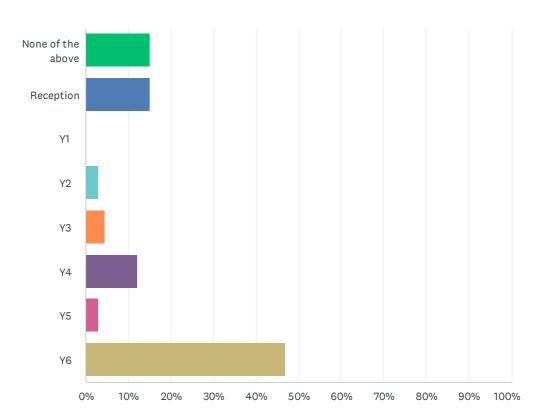
Q32 Year Six only - how would you rank your times at Parkdale?



	1	2	3	N/A	TOTAL	SCORE
Early Years (Reception)	35.23% 31	20.45% 18	13.64% 12	30.68% 27	88	2.31
Key Stage One	15.12% 13	29.07% 25	26.74% 23	29.07% 25	86	1.84
Key Stage Two	24.72% 22	22.47% 20	29.21% 26	23.60% 21	89	1.94

Q33 Again, Year Six Only. If you had to choose a favourite year, which would it be and why?





ANSWER CHOICES	RESPONSES	
None of the above	15.15%	10
Reception	15.15%	10
Y1	0.00%	0
Y2	3.03%	2
Y3	4.55%	3
Y4	12.12%	8
Y5	3.03%	2
Y6	46.97%	31
TOTAL		66

Q34 Thank you for your time. We will look at the results in the Summer and see if we can use them to make our school even better. You can add comments here if you want to.

Answered: 67 Skipped: 223